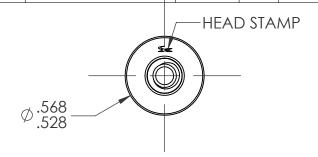
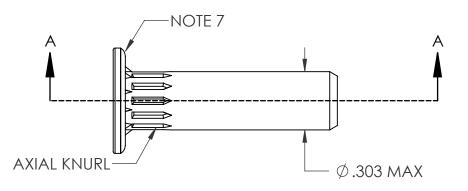
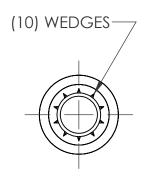
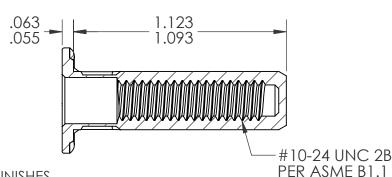
REVISIONS								
REV.	DESCRIPTION	DATE	ECN	INITIAL				
Α	INITIAL RELEASE	03/05/21	3794	FCG				
В	UPDATE BODY DIAMETER	09/07/22	4105	MRA				









SECTION A-A

NOTE:

1. GRIP RANGE: .059 - .118

2. HOLE SIZE: .300 +.006/-.000 AFTER ALL APPLIED FINISHES.

3. INSTALLED LENGTH: 0.951 MAX.

4. INSTALLED THREAD DEPTH: .787 MIN. IN MIN. GRIP

5. LUBRICATION: NONE

6. INSTALLATION TOOL: SPIN-PULL

7. DEPOSIT PLASTISOL ALONG OUTER GROOVE OF THE HEAD. SEAL MUST NOT CONTACT WEDGES.

THE INTEREST OF THE COMPANY. REX SOLUTIONS RESERVES THE RIGHT TO REVISE STARAWING WITHOUT NOTICE.	NEXT ASSY	USED ON	FINISH ZINC PLATE CLEAR TRIVALENT CHROMATE PER SFS-01-001, SC1	www.shere Phone: 866 Fax: 716-87			
S DRAWING, AND THE INFORMATION CON- NED HERIN, ARE THE PROPERTY OF SHEREX D ARE NOT TO BE USED IN ANY MANNER DETRIMENT				E-mail: info@sherex.com			,
PROPRIETARY AND CONFIDENTIAL			C1008/C1010	COMMENTS:			
			MATERIAL	Q.A.			'
			TOLERANCING PER: ASME Y14.5M-1994	MFG APPR.			
			INTERPRET GEOMETRIC	ENG APPR.	CL	03/05/21	ļ'
			TWO PLACE DECIMAL ±.01 THREE PLACE DECIMAL ±.002	CHECKED			_
-			DIMENSIONS ARE IN INCHES TOLERANCES: ANGULAR: MACH ± 1 BEND ±1	DRAWN	FCG	03/05/21	
			UNLESS OTHERWISE SPECIFIED:		NAME	DATE	(
NUST NOT CONTACT	WEDGES.						

TITLE:

MINOR DIA.: .145 - .156

#10-24 LARGE FLANGE CLOSED END OPTISERT W/ SEAL

SIZE DWG. NO.

OPT2-1024-118BS

SCALE: 2:1 WEIGHT: SHEET 1 OF 1

5

APPLICATION 4

3

DO NOT SCALE DRAWING

2

I

1